

EVN conference call Q. 1-3 2016/17 results

24 August 2017

Highlights Q. 1-3 2016/17



→ Key drivers for business development

- Positive impact of low temperatures on network distribution and energy sales volumes
- Strong demand for balancing energy and management of shortages
- Sound operational performance of international project business
- → Positive arbitration decision for Walsum 10 power plant
- Settlement with state-owned Bulgarian NEK regarding disputed receivables
- → Further expansion of windpower capacity in Lower Austria
 - From 269 MW to over 300 MW (in 2017/18)
 - Windparks Oberwaltersdorf (10 MW) and Sommerein (33 MW) under construction
 - Medium-term goal (based on appropriate legal framework): approximately
 500 MW installed capacity

Key financials Q. 1-3 2016/17



	Q. 1-3 2016/17	+/-
	EURm	%
Revenue	1,765.5	9.2
EBITDA	603.0	14.8
Depreciation and amortisation	-196.1	1.6
Effects from impairment tests	-105.8	-
EBIT	301.2	0.6
Financial results	-7.8	80.3
Group net result	242.0	21.7
Net cash flow from operating		
activities	380.6	-4.4
Investments ¹⁾	171.2	-11.6
Financial net debt	899.6	-18.1
	%	
Equity ratio ²⁾	47.5	5.7
	EUR	
Earnings per share	1.36	21.7

¹⁾ In intangible assets and property, plant and equipment

²⁾ Changes reported in percentage points

→ Revenue above previous year

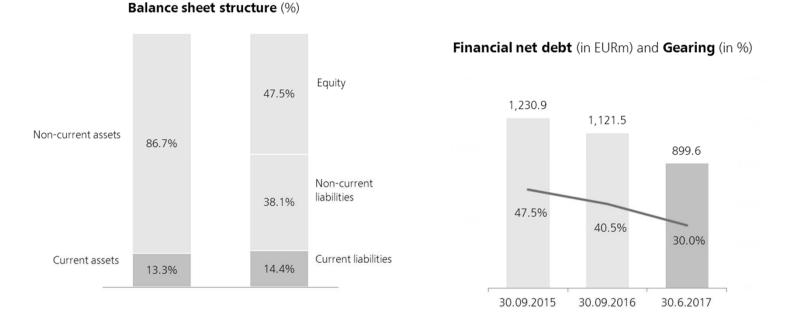
- Higher revenue from generation
- Temperature-based increase in network distribution and energy sales volumes
- Positive impulses from international project business

→ Increase in EBITDA, EBIT and Group net result

- Higher operating expenses
- Improvement in the energy business results
- Positive one-off effect from settlement with Bulgarian NEK

Solid balance sheet structure, reduced financial net debt

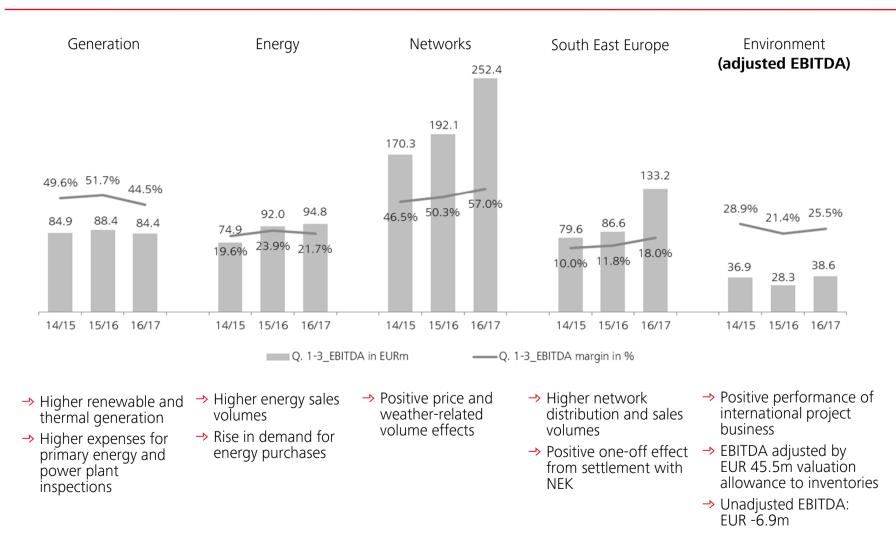




- → Improvement of equity ratio to 47.5% (30 September 2016: 42.3%)
- → Reduction of financial net debt to EUR 899.6m (30 September 2016: EUR 1,121.5m)
- → Ratings:
 - S&P: A-, stable
 - Moody's: A2, stable

EBITDA development by segments





Generation



	Q. 1-3 2016/17	+/-
Electricity generation volumes	GWh	%
Total	4,338	7.0
Renewable energy sources	1,286	5.4
Thermal energy sources	3,053	7.6
	Q. 1-3 2016/17	+/
Financial performance	EURm	%
Revenue	189.8	11.0
EBITDA	84.4	-4.5
EBIT	-8.4	

→ Revenue above prior year

- Increase in renewable and thermal electricity production
- Supply of balancing energy and reserve capacity

→ Higher operating expenses

- Higher primary energy costs due to additional use of thermal plants
- Expenses for power plant inspections

→ Lower EBITDA and EBIT

Negative effects from impairment testing

Energy



Sales volumes to	Q. 1-3 2016/17	+/-
end customers	GWh	%
Electricity	4,998	0.8
Natural gas	5,310	10.1
Heat	1,776	9.4

	Q. 1-3 2016/17	+/-
Financial performance	EURm	%
Revenue	436.8	13.4
EBITDA	94.8	3.1
EBIT	76.4	-3.3

→ Energy sales above prior year

 Development supported by colder winter temperatures

Improvement in EBITDA, decline in EBIT

- Higher energy purchases (due to greater use of thermal power plants and natural gas trading)
- Higher earnings contribution from electricity and natural gas sales of EVN KG (included at equity)
- Increase of depreciation and amortisation including effects from impairment tests

Networks



Network distribution	Q. 1-3 2016/17	+/-
volumes	GWh	%
Electricity	6,471	3.9
Natural gas ¹⁾	16,265	16.3
	Q. 1-3 2016/17	+/
Financial performance	EURm	%
Revenue	443.0	16.0
EBITDA	252.4	31.4
FBIT		<u> </u>
EDII	166.5	51.2

Increase in network distribution volumes

- Higher volumes due to cold winter
- Additional positive impact on natural gas distribution volumes from greater use of thermal power plants

→ Improvement in EBITDA and EBIT

Positive price and volume effects

South East Europe



Key energy business	Q. 1-3 2016/17	+/
indicators	GWh	%
Electricity generation volumes	361	-1.0
Network distribution volumes	10,925	6.6
Electricity sales volumes	9,690	1.8
Heat sales volumes	219	27.7
	Q. 1-3 2016/17	+/-
Financial performance	EURm	%
Revenue	741.8	0.8
EBITDA	133.2	53.9
EBIT	59.6	

Slightly higher revenue

- Temperature-related growth in network distribution and energy sales volumes
- Increase in energy demand contrasted by negative effects from continuing liberalisation

→ Improvement in EBITDA, decline in EBIT

 Positive non-recurring effect from the settlement with the Bulgarian national electricity company NEK (reversal of past valuation allowances to receivables plus default interest)

Environment



Financial performance	Q. 1-3 2016/17 EURm	+/ %
Revenue	151.4	14.4
EBITDA	-6.9	
EBIT	-25.9	-
Financial results	-1.4	13.1
Result before income tax	-27.3	_

→ Increase in revenue

 Positive impulses from international project business

→ Negative EBITDA and EBIT

- Increase in operating expenses in line with revenue growth in international project business
- Negative non-recurring, non-cash effect (valuation allowance to inventories)

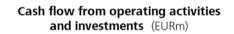
→ Potential contract in Kuwait

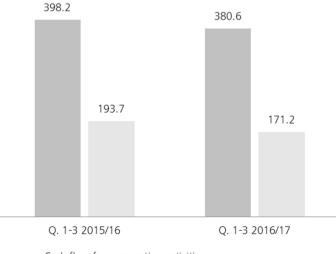
- Best bidder for a wastewater treatment plant project (after opening of offers in March 2017)
- Contract still to be awarded

Cash flows



	Q. 1-3 2016/17	+/-
	EURm	in %
Gross cash flow	508.4	12.8
Net cash flow from operating activities	380.6	-4.4
Net cash flow from investing activities	47.7	-
Net cash flow from financing activities	-362.1	-68.3
Net change in cash and cash		-
equivalents	66.1	-





Cash flow from operating activities

Investments in property, plant and equipment and intangible assets

→ Strong operating cash flow

- Offsetting effects in operating cash flow and cash flow from investing activities due to Walsum arbitration decision
- Slight decline compared to previous year

Cash flow from financing activities

- Dividend payment
- Scheduled repayments of loans and EUR 150m bond (in June 2017)



- → Group net result is expected to increase over the previous year on the order of the non-recurring effect from the settlement in Bulgaria
 - In this connection, reversal of valuation allowances to receivables recorded in previous years and default interest totalling approximately EUR 38m after tax were recognised
 - Outlook assumes average conditions in the energy business environment
- → Sustainable investments in Lower Austria
 - Focused continuation of activities on networks, renewable generation and drinking water
- → Presentation of FY 2016/17 results
 - 14 December 2017

Contact details



→ Stefan Szyszkowitz, CFO

- → IR contact partners:
 - Gerald Reidinger
 - Matthias Neumüller
 - Doris Lohwasser
- → IR contact details
 - E-mail: investor.relations@evn.at
 - Phone: +43 2236 200-12128
 - Phone: +43 2236 200-12473

- \rightarrow Information on the internet
 - www.evn.at
 - www.investor.evn.at
 - www.responsibility.evn.at
- → Headquarters of EVN AG
 - EVN Platz2344 Maria Enzersdorf

Disclaimer



Certain statements made in this presentation may constitute "Forward-Looking Statements" within the meaning of the U.S. federal securities law. Forwardlooking information is subject to various known and unknown risks and uncertainties. These include statements concerning our expectations and other statements that are not historical facts.

The Company believes any such statements are based on reasonable assumptions and reflect the judgement of EVN's management based on factors currently known by it.

No assurance can be given that these forward-looking statements will prove accurate and correct, or that anticipated, projected future results will be achieved.

For additional information regarding risks, investors are referred to EVN's latest Annual report.